







SCHEMATIC LEGEND		
	Central Heating Pipework	
	Wiring	
	TRV	
	Lockshield Valve	
	Automatic By-pass Valve	
	4iE Thermostat	

Warmup[®]

The world's **best-selling** floor heating brand™

WARMUP PLC, 702 & 704 Tudor Estate, Abbey Road, London, NW10 7UW
 Tel 0345 034 2288 Fax 0203 453 2299
support@warmup.com www.warmup.co.uk

TITLE		
System Schematic		
Combi		
DATE	DRAWN	REVISION
24.11.2016	GW	A
PDF FILE		
Warmup - SS - Combi - 2016-11-24.pdf		
Any electrical works undertaken should be completed by a suitable qualified competent electrician.		
Any interconnecting electrical components that form part of a hydronic system should be connected to a 3A power supply, with the whole system having a single point of isolation.		
The Warmup word and associated logos are trade marks. © Warmup Plc. 2010 - Regd. TM Nos. 1257757, 4409926, 5265707. E & OE. Registered in England No. 2955213.		