

Quick and easy installationSturdy glass fibre mesh with pressure sensitive adhesive, for the fastest and most secure installation of electric underfloor heating.

No increase in floor levels

With an ultra-thin, dual fluoropolymer coated heating



Suitable for all builds

StickMat underfloor heating system is suitable for all building projects; retrofits, new builds and refurbishments.

For regular shaped rooms

Ideal for installations within regularly shaped areas quickly rolling out the 0.5 m wide mats in parallel runs.

Overview

The Warmup StickyMat System is designed for use within the adhesive layer under tiles or within a levelling compound under other floor finishes. The fixed spacing and self-adhesive mat makes installation of regularly shaped rooms quick and easy whilst ensuring precision is maintained.

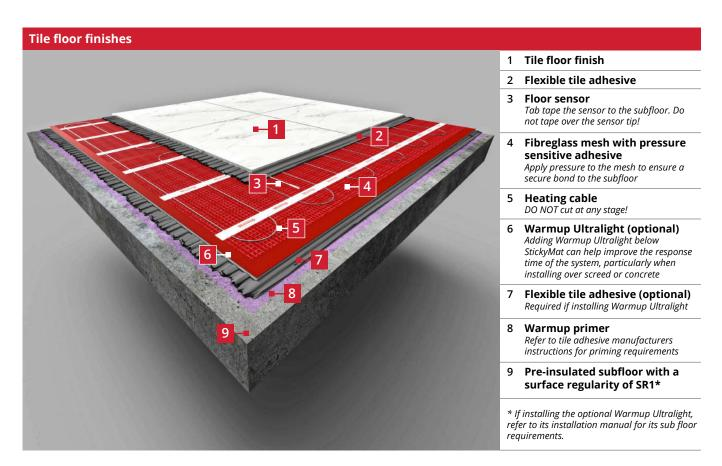
The pressure sensitive adhesive securely binds the mats to the floor, keeping them flat and ensuring the application of tile adhesive is snag free whilst allowing the mats to be easily repositioned as needed.

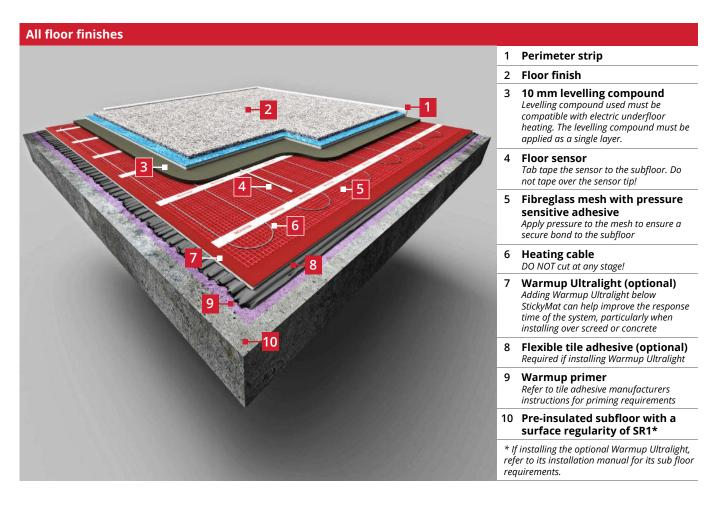
The ultra-thin, multi-strand, dual core heating cable, is double insulated with an advanced fluoropolymer making it exceptionally tough and easy to tile over.

For floors using a vinyl, carpet, timber or other UFH compatible floor finishes including tiles, the system can be covered with a levelling compound to provide a flat and level floor surface. StickyMats are available in both 150 W/m² and 200 W/m² variants making them ideal for use as the primary heat source within modern homes and most older properties.



Typical Floor Build-Up





Technical Specifications

Product Code	SPM / 2SPM	Inner / Outer insulation	ETFE		
Connection	3.0 m long coldtail	Cable sheath	Translucent		
	Flat 2 core cable with earth braid	Cable spacing	80 mm (+/- 3 mm)		
Operating Voltage	230 V AC: 50 Hz	Mesh	Sticky pressure sensitive fibreglass mesh		
IP rating	Х7	Mesh colour	Red (150 W/m²) / Blue (200 W/m²)		
Output rating	150 W/m² (SPM) / Earth protection		Metal braiding surrounding heating cores		
Heating cores	Dual core, multi-strand heating element	Minimum installation temperature	-10 °C		

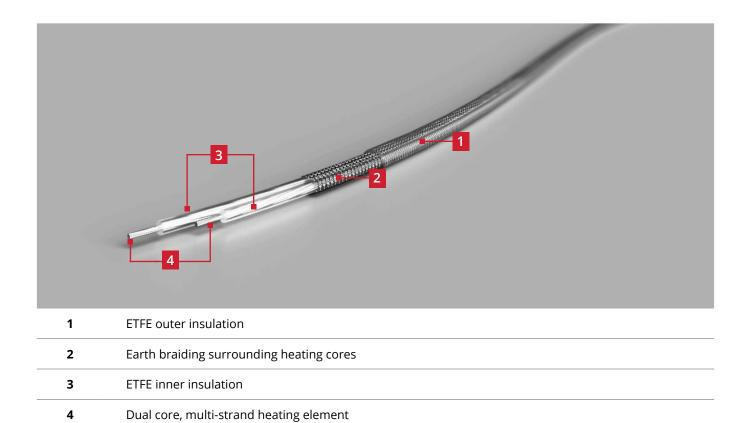
StickyMat 150 W/m² system

Product Code	Mat size (m)	Power (W)	Current (A)	Resistance (Ω)	Resista	nce B	and (Ω)	Cable length per mat size (m)
SPM 1 m ²	0.5 x 2	150	0.65	352.7	335.0	-	370.3	12.56
SPM 1.5 m ²	0.5 x 3	225	0.98	235.1	223.4	-	246.9	18.59
SPM 2 m ²	0.5 x 4	300	1.30	176.3	167.5	-	185.2	25.12
SPM 2.5 m ²	0.5 x 5	375	1.63	141.1	134.0	-	148.1	31.15
SPM 3 m ²	0.5 x 6	450	1.96	117.6	111.7	-	123.4	37.68
SPM 3.5 m ²	0.5 x 7	525	2.28	100.8	95.7	-	105.8	43.71
SPM 4 m ²	0.5 x 8	600	2.61	88.2	83.8	-	92.6	50.24
SPM 4.5 m ²	0.5 x 9	675	2.93	78.4	74.5	-	82.3	56.26
SPM 5 m ²	0.5 x 10	750	3.26	70.5	67.0	-	74.1	62.80
SPM 6 m ²	0.5 x 12	900	3.91	58.8	55.8	-	61.7	75.35
SPM 7 m ²	0.5 x 14	1050	4.57	50.4	47.9	-	52.9	87.91
SPM 8 m ²	0.5 x 16	1200	5.22	44.1	41.9	-	46.3	100.47
SPM 9 m ²	0.5 x 18	1350	5.87	39.2	37.2	-	41.1	113.03
SPM 10 m ²	0.5 x 20	1500	6.52	35.3	33.5	-	37.0	125.59
SPM 11 m ²	0.5 x 22	1650	7.17	32.1	30.5	-	33.7	138.15
SPM 12 m ²	0.5 x 24	1800	7.83	29.4	27.9	-	30.9	150.71
SPM 15 m ²	0.5 x 30	2250	9.78	23.5	22.3	-	24.7	188.39

StickyMat 200 W/m² system

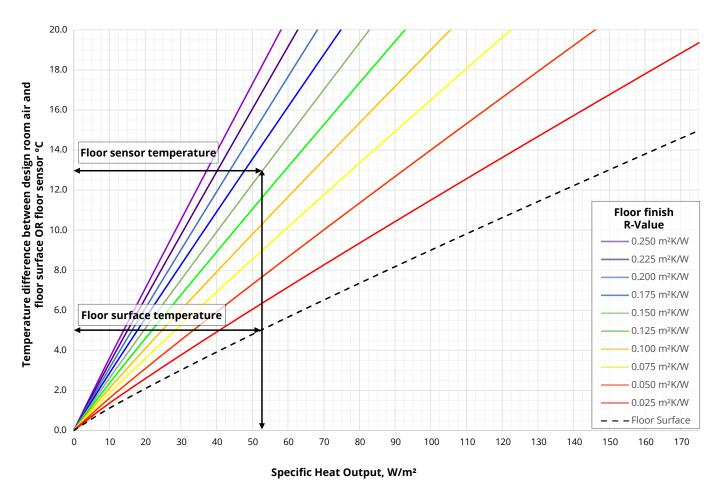
Product Code	Mat size (m)	Power (W)	Current (A)	Resistance (Ω)	Resistance Band (Ω)		and (Ω)	Cable length per mat size (m)
2SPM 0.5m ²	0.5 x 1	100	0.43	529.0	502.6	-	555.5	6.10
2SPM 1 m ²	0.5 x 2	200	0.87	264.5	251.3	-	277.7	12.56
2SPM 1.5m ²	0.5 x 3	300	1.30	176.3	167.5	-	185.2	18.59
2SPM 2 m ²	0.5 x 4	400	1.74	132.3	125.6	-	138.9	25.12
2SPM 2.5m ²	0.5 x 5	500	2.17	105.8	100.5	-	111.1	31.15
2SPM 3 m ²	0.5 x 6	600	2.61	88.2	83.8	-	92.6	37.68
2SPM 3.5m ²	0.5 x 7	700	3.04	75.6	71.8	-	79.4	43.71
2SPM 4 m ²	0.5 x 8	800	3.48	66.1	62.8	-	69.4	50.24
2SPM 4.5m ²	0.5 x 9	900	3.91	58.8	55.8	-	61.7	56.26
2SPM 5 m²	0.5 x 10	1000	4.35	52.9	50.3	-	55.5	62.80
2SPM 6 m ²	0.5 x 12	1200	5.22	44.1	41.9	-	46.3	75.35
2SPM 7 m ²	0.5 x 14	1400	6.09	37.8	35.9	-	39.7	87.91
2SPM 8 m ²	0.5 x 16	1600	6.96	33.1	31.4	-	34.7	100.47
2SPM 9 m²	0.5 x 18	1800	7.83	29.4	27.9	-	30.9	113.03
2SPM 10 m ²	0.5 x 20	2000	8.70	26.5	25.1	-	27.8	125.59
2SPM 15 m ²	0.5 x 30	3000	13.04	17.6	16.8	-	18.5	188.39

Cable section



System performance

Floor sensor setting for target heat output



Using the graph above it is possible to get the specific heat output of an eUFH system based on the temperature difference between the design room air temperature and the floor surface or floor sensor temperature by floor finish.

The example above shows that for a design room air temperature of 20 °C and floor surface temperature of 25 °C. Based on the temperature difference of 5 °C the resulting heat output would be 52.5 W/m². Based on a 0.150 m²K/W (1.5 Tog) floor finish the floor sensor would have to be set to 33 °C to achieve this heat output.

- The design floor surface temperature difference should not be more than 9 °C in occupied areas, 15 °C in unoccupied areas.
- Heat output is limited by the floor finish resistance combined with the maximum probe setting of 40 °C.
- Temperature limits of the floor finish or its adhesive may adversely limit the design heat output.

Components



Warmup Ultralight (optional) - WCI-6 / WCI-16

Adding Warmup Ultralight below the membrane will improve the response time of the system, particularly when installing over screed or concrete. In addition it will provide better heat spread and decoupling.



Warmup 6iE - 6iE-01-OB-DC / 6iE-01-BP-LC

The world's first UFH thermostat with a smartphone touchscreen providing effortless control at your fingertips. Connected to the internet by WiFi, it can be controlled from a smart phone, tablet or computer as well as its own touchscreen interface. Working automatically; it learns your routines and location through background communication with your smartphone. Using this knowledge it suggests ways to save energy.



Warmup Element - RSW-01-WH-RG (ELM-01-WH-RG) / RSW-01-OB-DC (ELM-01-OB-DC) Warmup's Element WiFi Thermostat has been designed with simplicity and stylish functionality in mind. It brings energy-efficient heating control to all Warmup floor heaters. Combining smart technology with simple, contemporary design, the Element WiFi Thermostat is the perfect all-rounder to control Warmup heating systems.



Warmup Primer - ACC-PRIMER

A ready to use, bond enhancing and solvent-free single component primer for the preparation of absorbent and non-absorbent floors and walls with or without surface heating.



Warmup perimeter strip - DCM-E-25

High quality foam perimeter strip, to allow for differential movement between finished floor level and walls when self-levelling over the StickyMat system

Mapei Ultraplan Renovation Screed 3240 - ACC-SELFLEVEL

Fibre reinforced levelling compound designed for use in the refurbishment of existing floors in both commercial and domestic applications. Used for interior levelling, smoothing and infilling differences in thickness from 3 to 40 mm on new or existing concrete, screeds, stone, terrazzo and ceramic tiles, old and new timber floors, floor boards, chipboard panels, plywood, parquet for use in dry locations as an underlayment for floor finishes such as tile, stone, vinyl, carpet and wood flooring.

Contact

Warmup plc

www.warmup.co.uk **T:** 0345 345 2288 uk@warmup.com **F:** 0345 345 2299

Warmup plc ■ 704 Tudor Estate ■ Abbey Road ■ London ■ NW10 7UW ■ UK Warmup GmbH ■ Ottostraße 3 ■ 27793 Wildeshausen ■ DE